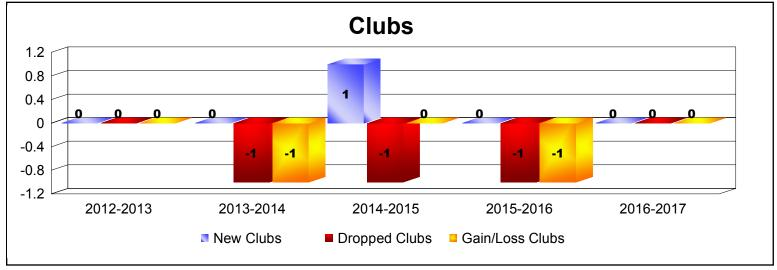
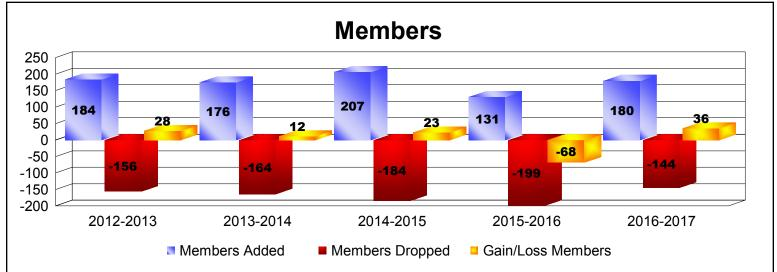
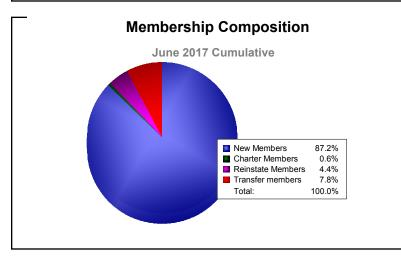
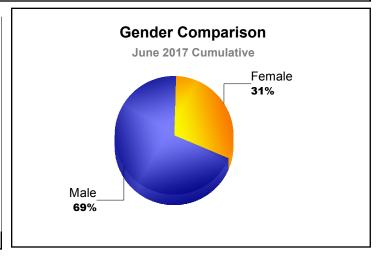
District 5M 6 As of June 2017 Cumulative

Year	New Clubs	Dropped Clubs	Gain/ Loss Clubs	New Members	Charter Members	Reinstate Members	Transfer Members	Total Member Added	Total Members Dropped	Gain/ Loss Members
2012-2013	0	0	0	160	1	8	15	184	-156	28
2013-2014	0	-1	-1	164	0	7	5	176	-164	12
2014-2015	1	-1	0	156	33	3	15	207	-184	23
2015-2016	0	-1	-1	120	3	7	1	131	-199	-68
2016-2017	0	0	0	157	1	8	14	180	-144	36
Average	0	-1	0	151	8	7	10	176	-169	6









MBR0065 Page 1 of 1 7/21/2017 12:48:13PM